

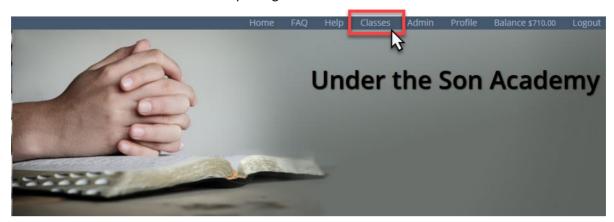
Classroom Dashboard Class Home Page - Parents

TABLE OF CONTENTS

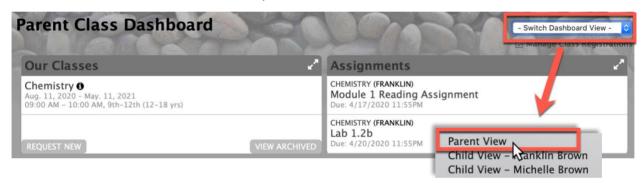
| I. | | Classroom Dashpoard | |
|------|----|--|-----|
| •• | | | |
| | A. | Login to Private Home Page | 2 |
| | В. | Classroom Dashboard | 2 |
| | C. | Parent View | 2 |
| II. | | Class Home Page | . 2 |
| | A. | View Class Home Page | 2 |
| | В. | Class Roster | 3 |
| | C. | Course Syllabus | 3 |
| | D. | Class Description | 3 |
| | Ε. | Announcements | 4 |
| III. | | Assignments, Attendance, Assessments & Grades Overview | , 4 |
| | Α. | Assignments | _ |
| | | Attendance | |
| | | | |
| | | Assessments | |
| | D. | Grades | 5 |
| IV. | | Class Forum | 5 |
| | A. | View Forum Thread | |
| | R | Add New Thread | _ |

I. Classroom Dashboard

- A. Log onto your private home page.
- B. Select >Classes in the top navigation bar to access the classroom dashboard.

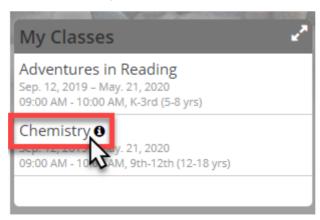


C. Select **Parent View** in the drop down.



II. Class Home Page

A. Select the class of your choice



HSL-2020-4-2 v1

B. View the class roster by selecting >View Class Roster

Chemistry Home Page Child: Franklin Brown

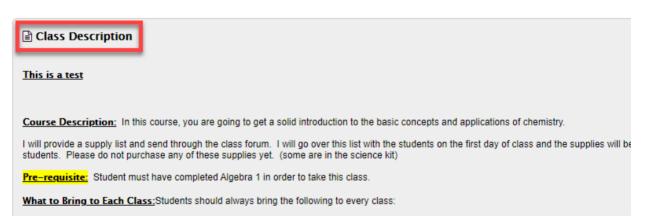
Aug 11, 2020 - May 11, 2021—Thur
Period: 00:00 AM
View Class Roster
Course Synabus

10:00 AM, 9th-12th (12-18 yrs)

C. View the course syllabus by selecting >View Course Syllabus. (This will be available only if the instructor has uploaded one to the class home page. Other Resources may be listed here including but not limited to supply list, videos, etc.)

Chemistry Home Page Child: Franklin Brown Aug 11, 2020 - May 11, 2021—Thur Period: 09:00 AM - 10:00 AM, 9th-12th (12-18 yrs) View Class Paster Course Syllabus

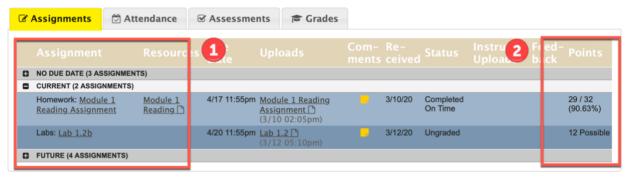
D. View Class Description and Important Information



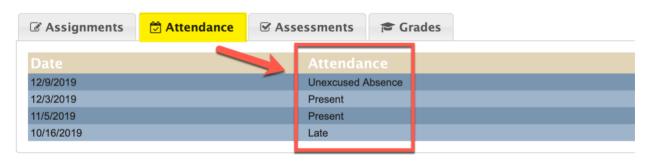
- E. View **Announcements** if your teacher has sent one to the class through email.
 - i. **Note** You are not able to reply to the announcements



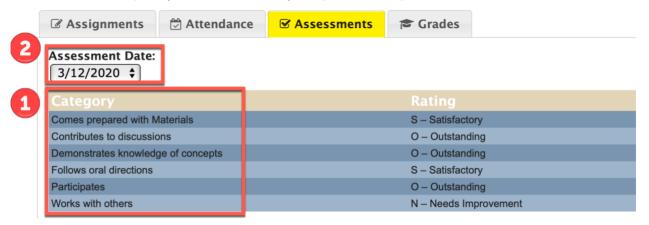
- III. Assignments, Attendance, Assessments, & Grades Overview
 - A. On the **Assignments tab**, view all the assignments posted by the Instructor **(See 1 below)** and individual assignment grades **(See 2 below)**




B. On the Attendance tab, view how often your child was absent/present



C. On the **Assessments tab**, view the categories that your child is being assessed on **(See 1 below)** and past Assessments reports **(See 2 below)**



D. On the **Grades tab**, view the overall grade from each category in the class



IV. Class Forum

A. View current threads of conversation by selecting a Thread Link

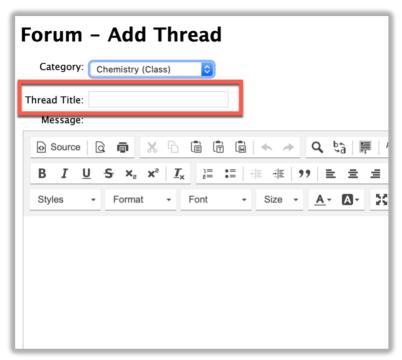


B. Add a new thread by selecting >Add Thread

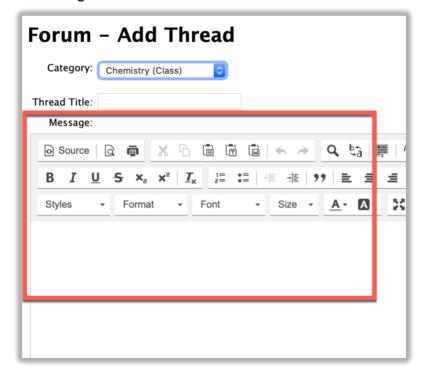


HSL-2020-4-2 v1

- i. The category will auto populate to the class you're in
- ii. Add Thread Title



iii. Add Message in the box



HSL-2020-4-2 v1

iv. Select >Add when finished to send forum (forums will go to the instructor, parents and all students)

